

Tecnura

http://revistas.udistrital.edu.co/ojs/index.php/Tecnura/issue/view/687 DOI: http://doi.org/10.14483/udistrital.jour.tecnura.2014.DSE1.a09

ESTUDIO DE CASO

Mechanical resistance of a chemically-modified warm mix asphalt

Resistencia mecánica de una mezcla asfáltica modificada con un aditivo químico

Hugo Alexander Rondón Quintana*, Wilmar Darío Fernández Gómez**

Fecha de recepción: June 10th, 2014

Fecha de aceptación: November 4th, 2014

Citation / Para citar este artículo: Rondón Quintana, H. A., & Fernández Gómez, W. D. (2014). Mechanical resistance of a chemically-modified warm mix asphalt. *Revista Tecnura, 18* (Edición especial doctorado), 97–108. doi: 10.14483/udistrital.jour.tecnura.2014.DSE1.a09

ABSTRACT

Warm Mix Asphalt (WMA) technology offers a wide range of potential for use in road construction projects. Although the main advantage of using WMA mixtures is environmental, there are also noteworthy technical and economic benefits. This paper discusses results for the laboratory evaluation of WMA mixtures and their subsequent comparison to traditional hot mix asphalts (HMA). WMA and HMA mixtures of nominal maximum aggregate size of 25 mm were employed in this study. The WMAs were obtained by means of a liquid chemical solution that foams the asphalt binder AC 60-70 (PG 58-22). Aspects studied include strength under monotonic and dynamic loading. Additionally, a battery of tests was performed: Marshall, resilient modulus, permanent deformation and indirect tensile strength. The research herein leads to the conclusion that the WMA chemical additive decreases mix temperatures by 30° C, which, in turn, translates into better mixture workability and volumetric composition. Furthermore, WMAs display higher levels of resistance to high service temperatures under monotonic and dynamic loading.

Keywords: chemical additive, foamed asphalt, hot mix asphalt, mechanical behavior, warm mix asphalt.

RESUMEN

La tecnología de las mezclas asfálticas tibias (WMA por sus siglas en inglés) brinda una amplia oportunidad de éxito en la construcción de capas asfálticas para carreteras. Su principal ventaja es de carácter ambiental, aunque también ofrece ventajas técnicas y económicas. El artículo presenta los resultados experimentales de un estudio ejecutado con el fin de evaluar la resistencia mecánica de una mezcla asfáltica tibia, fabricada empleando un aditivo químico líquido que espuma el asfalto. Para tal fin, se evaluó sobre la mezcla la resistencia bajo carga monotónica empleando el ensayo Marshall y el de tracción indirecta, el cambio en la composición volumétrica, la rigidez bajo carga cíclica y la resistencia a la

^{*} Civil Engineer, Masters in Civil Engineering and Doctorate in Engineering, Faculty of the Environment and Natural Resources, Universidad Distrital Francisco José de Caldas. Bogotá D.C., Colombia. harondonq@udistrital.edu.co

^{**} Civil Engineer, Masters in Civil Engineering and Doctorate in Engineering, Faculty of the Environment and Natural Resources, Universidad Distrital Francisco José de Caldas. Bogotá D.C., Colombia. wfernandez@udistrital.edu.co

deformación permanente. Como granulometría de referencia se utilizó la de la mezcla densa en caliente MDC-25 (INVIAS, 2013) y como ligante, cemento asfáltico tipo CA 60-70. En conclusión, se reporta que el aditivo empleado es capaz de reducir la temperatura de la mezcla asfáltica en caliente de referencia MDC-25 en 30°C, generando una mezcla tibia con composición volumétrica similar y de mayor rigidez y resistencia bajo carga monotónica y cíclica.

Palaras clave: aditivo químico, asfalto espumado, mezcla asfáltica en caliente, mezcla asfáltica tibia, resistencia mecánica.

INTRODUCTION

The four main categories used to describe asphalt mixtures are based on the temperatures used for their production in specialized asphalt plants: cold mix asphalt - CMA (temperatures lower than 60°C), half-warm mix asphalt – HWMA (temperatures between 60°C and 100°C), warm mix asphalt -WMA (temperatures between 100°C and 140°C) and hot mix asphalt - HMA (temperatures between 140°C and 190°C) (Rubio, Martínez, Baena & Moreno, 2012; Rondón & Reyes, 2014). WMA mixtures, achieved using a variety of techniques, can reduce mixing and compaction temperatures required for HMAs without significantly altering mechanical properties. According to Bonaquist (2011) and Sterling (2012), the minimum decrease in the mixture manufacturing temperature in an asphalt plant must be 28°C (compared to an HMA) for a mixture to be designated as WMA. The reduced mixing and compaction temperatures is accompanied by a decrease in the energy required for mixture production and a decrease in atmospheric emissions (Romier, Audeon, David, & Martineau, 2006; Kristjansdottir, Muench, Michael & Burke, 2007; (Wasiuddin, Selvamohan, Zaman, & Guegan, 2007; Biro, Gandhi, & Amirkhanian, 2009; Tao & Mallick, 2009a; Bonaquist, 2011). According to You & Goh (2008), WMA mixtures generate less pollutant emissions during manufacture and construction processes regarding the HMA mixtures; energy savings approach 30%.

Using a life-cycle assessment (LCA) model (Blankendaal, Schuur, & Voordijk, 2014), report WMA mixtures represent a 33% less negative environmental versus HMA mixtures. Prowell, Frank, Osborne, Kriech, & West (2014) and West, Rodezno, Julian, & Prowell (2014) reported an average reduction in mix temperature of 27°C for WMAs, which lead to average fuel savings of 22,1%. According to Robjent & Dosh (2009), this fuel reduction can be placed between 20% and 35%, but, sometimes, reaches 50% or greater. Estakhri, Cao, Álvarez, & Button (2009) further explain the benefits of WMAs, this time turning to significant reductions in CO2, SO2, volatile organic compounds, CO, NOx and ash; reduction levels are 30%-40%, 35%, 50%, 10%-30%, 60%-70% and 20%-25%, respectively, compared to these levels for HMA mixtures.

Based on Building for Environmental and Economic Sustainability model (BEES 4.0), Hassan (2010) found that, in comparison to HMA mixtures, WMA mixtures generate 24%, 18%, and 15% less air pollution, fossil fuel consumption and total negative environmental impact, respectively. During road construction processes that rely on WMA mixtures, worker exposuring to breathable fumes is significantly reduced, thus directly improving worker health and safety as well as the environment (Prowell et al., 2014; West, Rodezno & Prowell, 2014).

From the perspective of aging, lower oxidation levels are exhibited for the short-term aging of asphalt binders is generally reported, a product of the lower temperatures used during the manufacture, extension and compaction processes of the WMA mixture; this may result in increased resistance to fatigue, low-temperature top-down cracking (TDC) and oxidation (Zhao, Xiao, Amirkhanian, & Putman, 2012; Goh, Hasan & You, 2013; Hossain & Zaman, 2013; Vidal, Moliner, Martínez & Rubio, 2013).

A number of studies, carried out both in situ and in the laboratory, provide evidence that WMA mixtures exhibit properties comparable ---and even superior- to those of HMA mixtures (Kim, Zhang & Ban, 2012; Tan, Guo, Xu & Zhang, 2012; Zhao, Xiao, Amirkhanian & Putman, 2012; Behl, Kumar, Sharma & Jain, 2013; Topal et al., 2014). Regarding mixture use in construction, it has been consistently noted that the viscosity of the asphalt binder used to manufacture WMA mixtures is lower than that of the binder used for HMA mixtures (You & Goh, 2008), which results in an earlier road inaugurations and improved workability (Vasconcelos, Bhasin & Little, 2010; Capitão, Picado-Santos & Martinho, 2012; Wang et al., 2013; Goh, Hasan & You, 2013). What is more, the additives employed to develop WMAs allow for longer mixture transport distances prior to extension and compaction (Robjent & Dosh, 2009) and allow extension and compaction to be performed in colder environments (Tao, Huang, Du & Yan, 2009). As a result of these factors, WMA technology is deployed to manufacture emergency roads in regions subject to natural disasters(Howard et al. 2014).

Another widely reported advantage of WMA technology comes in the form of recycling; that is, the production of recycled mixtures, recycled or reclaimed asphalt pavement (RAP) (Morea, Marcozzi & Castaño, 2012; Wu & Zeng, 2012; Doyle & Howard, 2013; Rossi et al., 2013; Hajj, Souliman & Cortez, 2014; Nejad, Azarhoosh, Hamedi & Roshani, 2014; Yu, Leng & Wei, 2014; West, Rodezno, Julian & Prowell, 2014) Researchers such as (Ameri, Hesami & Goli, 2013) discuss using technology to produce WMA mixtures with comparable, or even superior, properties to those of HMA when the natural stone aggregate is replaced by ground-granulated blast-furnace slag (GGBS). For a state of the art on WMA technology, readers are directed to (Rondón & Reyes, 2015).

The WMA under study in the present paper was made with a liquid chemical additive used to foam the asphalt binder. The additive was introduced during the mixture of asphalt binder AC 60-70 (according to the ASTM D-5 penetration test) with a performance grade (PG) 58-22. To properly assess WMA performance, the gradation of a HMA was used as a sort of control (HMA-25). The number attached to the HMA represents the nominal maximum aggregate sizes of 25 mm, in line with the specifications found in (INVIAS, 2013). Marshall, resilient modulus, permanent deformation and indirect tensile strength (ITS) tests were conducted to evaluate strength under monotonic and dynamic loading, in addition to resistance to moisture damage.

METHODOLOGY

Materials

Table 1. Characterization of aggregate and asphalt

 binder

Test	Method	Result	
Specific Gravity (Coarse and Fine)	ASTM D 854–00	2,62	
Sand Equivalent Value	ASTM D 2419-95	76%	
Liquid Limit, Plastic Limit	ASTM D 4318-00	0%	
Plasticity Index	ASTM D 4318-00	0%	
Fractured Particles	ASTM D 5821-01	87%	
Shape – Flat Indices	NLT 354-91	9,5%	
Soundness of Aggregates Using Magnesium Sulfate	ASTM C 88-99a	12,9%	
Abrasion in the Micro- Deval Apparatus	ASTM D6928-03	22,3%	
10% of Fines (Wet/Dry Ratio)	DNER-ME 096-98	83%	
Abrasion in Los Angeles Machine	ASTM C 131-01	24,6%	

Table 2. Aggreg	gate Gradation	for Asphalt	Mixtures
-----------------	----------------	-------------	----------

25,0 mm1"10019,0 mm3/4"87,512,5 mm1/2"769,5 mm3/8"68,54,75 mmNo. 4512,00 mmNo. 1037	SIEVE HMA-25		PERCENT PASSING		
12,5 mm 1/2" 76 9,5 mm 3/8" 68,5 4,75 mm No. 4 51	5,0 mm 1	/	100		
9,5 mm 3/8" 68,5 4,75 mm No. 4 51),0 mm 3	/4″	87,5		
4,75 mm No. 4 51	?,5 mm 1	2″	76		
	5 mm 3	'8″	68,5		
2,00 mm No. 10 37	75 mm 🛛 🔊	o. 4	51		
	00 mm 🛛 🔊	o. 10	37		
0,425 mm No. 40 19,5	425 mm N	o. 40	19,5		
0,180 mm No. 80 12,5	180 mm N	o. 80	12,5		
0,075 mm No. 200 6	075 mm N	o. 200	6		

Source: Own work.

Table 3. AC 60-70 Characteristics

Test	Method	Unit	AC 60-70			
Neat Asphalt						
Penetration (25° C, 100 g, 5 s)	ASTM D-5	0,1 mm	65			
Penetration Index	NLT 181/88	-	-0,7			
Softening Point	ASTM D-36-95	° C	52,5			
Absolute Viscosity (60°C)	ASTM D-4402	Poises	1752			
Viscosity at 135°C	AASHTO T-316	Pa-s	0,36			
Specific Gravity	AASHTO T 228- 04	-	1,016			
Ductility (25°C, 5cm/min)	ASTM D-113	ст	>105			
Solubility in Trich- loroethylene	ASTM D-2042	%	>99			
Water Content	ASTM D-95	%	<0,2			
Flashpoint	ASTM D-92	°C	275			
Tests on Residue after RTFOT						
Mass Loss	ASTM D-2872	%	0,47			
Penetration of Residue after Loss by Heating, in % of Original Penetra- tion	ASTM D-5	%	72			

Source: Own work.

Aggregate properties are given in table 1, and table 2 provides data related to the gradation used in asphalt mixture fabrication. For results of characterization tests performed on the AC 60-70 asphalt binder, see table 3. In the tables, readers will find the acronyms RTFOT and PAV, which refer, respectively, to the Rolling Thin Film Oven Test and Pressure Aging Vessel. The former simulates short-term aging, while the combination of the two simulates long-term aging.

Although the actual name and properties of the additive are not mentioned here due to a pending technological development, select properties of AC 60-70 modified with the additive are displayed in figures 1 and 2. The additive, a liquid chemical product used to foam the binder (dubbed HUSIL by the authors), is not classified as dangerous or as a pollutant according to the Globally Harmonized System of Classification and Labelling of Chemicals - GHS (United Nations Economic Commissions for Europe - UNECE, 2013). An inorganic material that does not ignite, HUSIL's pH value ranges between 10 and 12. Furthermore, it is not considered carcinogenic or teratogenic. As for HUSIL's use as an additive, it was mixed/combined with AC 60-70 at 80°C for 5 minutes; 80°C was chosen on account of the fact that this temperature represents that at which the additive foams the bitumen.

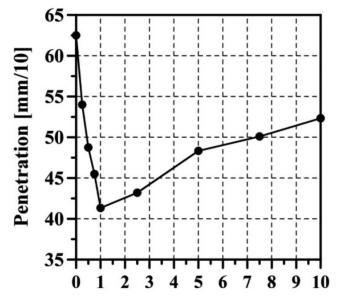


Figure 1. Evolution of the Penetration (ASTM D-5, 25° C, 100 g, 5 s) with HUSIL/AC

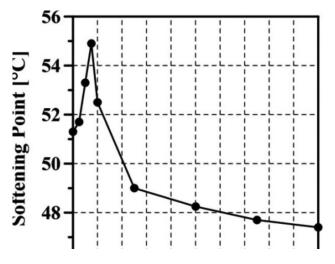


Figure 2. Evolution of the Softening Point (ASTM D-36-95) with HUSIL/AC

Source: Own work.

Figures 1 and 2 illustrate a noticeable increase in stiffness after 1% HUSIL is added (in relation to the binder's total mass). With increased stiffness comes an increased softening point and decreased penetration, results consistent with the rheological characterization at high and intermediate service temperatures using a dynamic shear rheometer - DSR (AASHTO T 315-05). Tables 4 and 5 depict rheological characteristics of AC 60-70 asphalt binder without additive (HUSIL/AC = 0%) and modified with HUSIL/AC = 1%, respectively. In these tables, G^* and δ denote the shear modulus complex and phase angle, respectively. PG at high and intermediate service temperatures of AC 60-70 was 58°C ($|G^*|/\sin \delta > 1,0$ kPa for un-aged asphalt binder and $|G^*|/\sin \delta > 2,2$ kPa for RTOFT-aged asphalt) and 22°C ($|G^*|\sin \delta < 5000$ kPa for RTFOT + PAV-aged asphalt), respectively.

Modified asphalt binder (HUSIL/AC = 1%) exhibits better PG at high service temperatures (70°C), which helps bolster resistance to permanent deformation in high-temperature climates. In the same vein, it becomes apparent that PG at intermediate service temperatures improves when HUSIL/AC = 1% (19° C). This is most likely attributable to the improved resistance to aging HUSIL offers the bitumen. On a side note, rheological characterization tests at low service temperatures were not conducted, for the present research focused on application in tropical countries, such as Colombia.

Table 4. AC 60-70 Rheological Characterization without Additive (HUSIL/AC=0%)

Temperature [°C]	Frequency [rad/s]	δ [°]	G* [Pa]	G* /sin∂ [kPa]	G* · sin∂ [kPa]		
AC 60-70 not aged – Neat asphalt							
58	10	87	2470	2,473	2,467		
64	10	88	1002	100	1,00		
70	10	89	453	0,453	0,453		
AC 60-70 aged in RTFOT							
52	10	83	11062	11,15	10,98		
58	10	85	4276	4,29	4,26		
64	10	87	1701	1,70	1,70		
AC 60-70 aged in RTFOT + PAV							
16	10	44	14266000	20537	9910		
19	10	45	10193000	14415	7208		
22	10	47	6659000	9105	4870		

AC(0.70)		[Pa]	[kPa]	[kPa]				
AC 60-70 m	AC 60-70 modified with HUSIL/AC=1%, not aged							
10	66,5	2358,3	2,57	2,16				
10	69	1280,5	1,37	1,20				
10	70	888,2	0,95	0,83				
AC 60-70 modified with HUSIL/AC=1%, aged in RTFOT								
10	72,4	8685	9,11	8,28				
10	76,3	4072	4,19	3,96				
10	79,8	1899	1,93	1,87				
AC 60-70 modified with HUSIL/AC=1%, aged in RTFOT + PAV								
10	31,5	11700000	22392	6113				
10	32,6	8570000	15907	4617				
10	33,9	6150000	11027	3430				
	10 10 10 AC 60-70 modifi 10 10 60-70 modified 10 10	10 66,5 10 69 10 70 AC 60-70 modified with HU 10 10 72,4 10 76,3 10 79,8 60-70 modified with HUSII 10 10 31,5 10 32,6	10 66,5 2358,3 10 69 1280,5 10 70 888,2 AC 60-70 modified with HUSIL/AC=1%, age 10 72,4 8685 10 76,3 4072 10 10 79,8 1899 10 31,5 11700000 10 31,5 11700000 10 32,6 8570000	10 66,5 2358,3 2,57 10 69 1280,5 1,37 10 70 888,2 0,95 AC 60-70 modified with HUSIL/AC=1%, aged in RTFOT 10 72,4 8685 9,11 10 76,3 4072 4,19 10 79,8 1899 1,93 60-70 modified with HUSIL/AC=1%, aged in RTFOT + PAN 10 31,5 11700000 22392 10 32,6 8570000 15907				

 Table 5. Rheological Characterization of Modified AC 60-70 (HUSIL/AC=1%)

Source: Own work.

Control HMA design

After performing preliminary tests on the aggregate and asphalt binders, five briquettes were made (compacted at 75 blows per side using a standard Marshall hammer) with asphalt binder percentages of 4,5%, 5,0%, 5,5%, 6,0% and 6,5% in order to carry out the Marshall mix design procedure (AAS-HTO T 245-97, 04) on the control HMA (HMA-25 without additive, HUSIL/AC = 0%). Laboratory mix and compaction temperatures were set at 140°C and 150°C, respectively; these values were selected based on the criteria established by ASTM D6925, wherein the viscosities required to obtain mix and compaction temperatures for dense-graded HMAs are 85 ± 15 SSF (170 cP) and 140±15 SSF (280 cP), respectively.

Optimum asphalt percentage was determined to be 5,3% for HMA-25. This percentage was established by looking at the average values for the following four asphalt contents: (1) asphalt binder content corresponding to maximum stability and flow (S/F) ratio; (2) asphalt binder content corresponding to maximum bulk specific gravity; (3) flow values between 2 and 3,5 mm; (4) asphalt binder content corresponding to designed air void percentage boundaries in the total mixture (between 3% and 6%). Bulk specific gravities and air void contents were measured in accordance with ASTM D2726.

Experimental testing program

After arriving at the optimum asphalt content, modified (HUSIL/AC = 1%, 2%, 3%) and unmodified (HUSIL/AC = 0%) HMA-25 specimens were prepared at mix temperatures (T) of 140°C, 130°C, 120°C and 110°C. Five briquettes were made (compacted at 75 blows per side using a standard Marshall hammer) for each HUSIL/AC ratio and T. The previously mentioned briquettes help account for a handful of variables: mix temperature, HUSIL/ AC ratio and HMA type. Likewise, they allowed researchers to conduct the Marshall tests. Procedurally speaking, the additive was combined with the asphalt binder (AC 60-70) during aggregate and bitumen mixing.

The HMA control mixture (without additive, HMA-25, HUSIL/AC = 0%, T = 150° C) and the WMA mixture (with additive, WMA-25, HUSIL/AC = 1%, T = 120°C) were analyzed using resilient modulus tests (ASTM D 4123-82) at three different temperatures (5°C, 15°C and 40°C) and loading frequencies (2,5 Hz, 5 Hz and 10 Hz). Thus, stiffness under dynamic loading could be assessed. Together, the mixing temperature (120°C) and ratio HUSIL/AC = 1% for WMA were chosen with an eve towards decreasing the temperature needed for HMA by 30°, as well as taking modified asphalt binder characteristics and Marshall test results into account. In addition, permanent deformation tests (Spanish NLT-173-00 regulation) were performed at 60°C with a contact pressure of 900 kPa. Both tests were run on the control HMA (HUSIL/AC = 0%, T = 150°C) and the WMA (HUSIL/AC = 1%, T = 120°C). Each resilient modulus test was carried out on nine samples (three for each temperature), while the permanent deformation tests were done on a total of three samples.

ITS (ASTM D 4867/D4867M-96) was tested to evaluate resistance under monotonic loading for the HMA (HUSIL/AC = 0%, T = 150°C) and WMA (HUSIL/AC = 1%, T = 120°C). Furthermore, ITS testing helped determine resistance to moisture damage by measuring wet/dry tensile shear ratios (TSR) expressed as percentages. Six samples for each HMA and WMA with air void percentages of $7\pm1\%$ were tested (12 samples in total). Of the six samples for each mixture, three were tested in a dry state and three in a wet state (the target degree of saturation was 75–80%).

RESULTS AND DATA ANALYSIS

Data related to air voids and the Marshall S/F ratio (Marshall Quotient – MQ in kg/mm) are shown in Figures 3 and 4. Figure 3 provides evidence of a typical increase in air voids inversely related to mix temperature; an inverse relationship of this nature often indicates diminished workability (i.e. greater

difficulty to compact mixtures) brought about by increased binder viscosity. However, the additive boosted sample compactability, and reduced air voids. As the additive foamed the asphalt binder, it facilitated the coating of aggregates and binder. In addition, greater resistance under monotonic loading (S/F) was observed when HUSIL/AC = 1% (Figure 4). The increase in the Marshall S/F ratio was the work of the stiffer modified asphalt binder due to the additive's application (see Figures 1 and 2, tables 4 and 5). Not only did the additive increase binder stiffness, but it also enhanced mixture workability compactibility and led to less air voids. When HUSIL/AC = 1% was used and the mix temperature reduced by 30°C (from 150°C to 120°C), WMA-25 developed resistance under monotonic loading (S/F) similar to that of the control HMA-25, with the latter group relying on a mixing temperature of 150°C, air voids between 4% and 6% and the HUSIL/AC ratio at 0%.

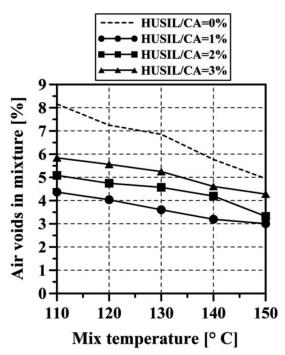


Figure 3. Evolution of Air Voids for Modified (HUSIL/ AC = 1%, 2%, 3%) and Unmodified (HUSIL/AC = 0%) Mixtures

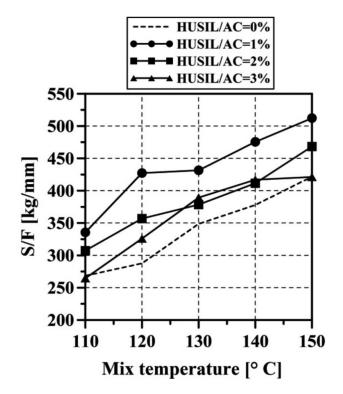


Figure 4. Evolution of Stability and Flow Ratio for Modified (HUSIL/AC = 1%, 2%, 3%) and Unmodified (HUSIL/AC = 0%) Mixtures

Source: Own work.

Figures 5, 6 and 7 furnish readers with information regarding the evolution of the resilient modulus. WMA mixtures (HUSIL/AC = 1%, mix temperature $T = 120^{\circ}C$) saw resilient modulus increases compared to the control HMA mixture (HUSIL/AC = 0%, mixing temperature T = 150° C) for temperatures of 5°C, 15°C and 40°C. This demonstrates that the WMAs are better suited to resist permanent deformation. Figure 8 encompasses rutting performance results. Based on all rutting data measured, WMA mixture proved to be a better choice than the control HMA mixture. On account of the simultaneous interaction between stiffer modified binders and better aggregate interlock (less air voids) in WMAs, it should come as no surprise that WMA-25 mixture lasted until 120 minutes for the rutting test, with 3 mm less rut depth than the control HMA-25 mixture.

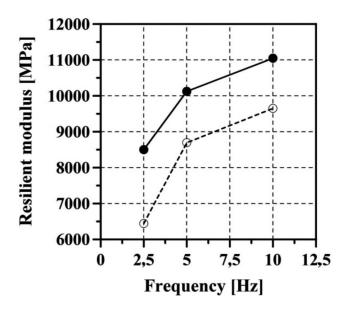


Figure 5. Evolution of the Resilient Modulus at 5°C (HMA-25 and WMA-25)

Source: Own work.

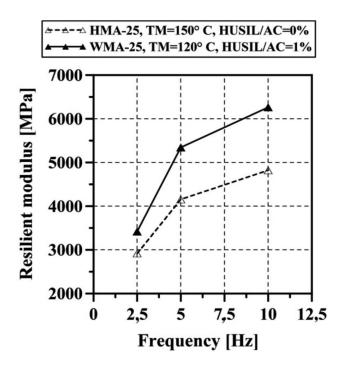


Figure 6. Evolution of the Resilient Modulus at 15°C (HMA-25 and WMA-25)

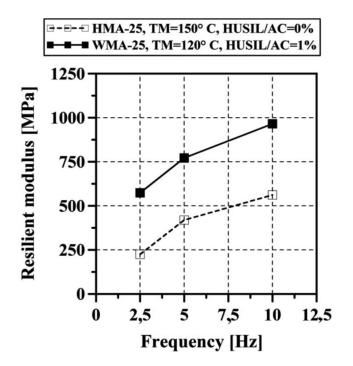


Figure 7. Evolution of the Resilient Modulus at 40° C (HMA-25 and WMA-25)

Source: Prepared by authors.

Table 6. Resistance to Moisture-Induced Damage

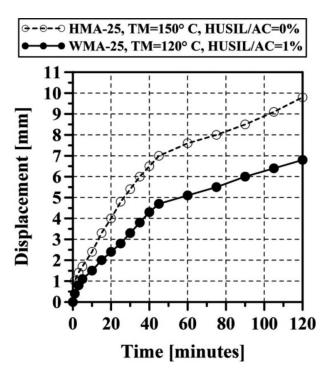


Figure 8. Results for Permanent Deformation Test (HMA-25 and WMA-25)

Source: Own work.

	Air Voids		Sample	Condition	- TSR (S2/S1)
Mixture	[%]	Standard	Dry S1 [kPa]	Moist S2 [kPa]	[%]
HMA-25 (HUSIL/AC = 0%, T = 150° C)	6,8	AASHTO T	2785	2109	75,7%
WMA-25 (HUSIL/AC = 1%, T = 120° C)	6,6	283-03	2811	2276	81%

Source: Own work.

Table 6 contains information on resistance to moisture-induced damage. The ITS test results showed no significant difference between the HMA and WMA mixtures. In the unconditioned state (dry), the control WMA developed slightly greater ITS under monotonic loading. Additionally, the WMA had higher TSR and improved moisture damage resistance, i.e. neither additive had any detrimental effect on susceptibility to water even though the mixtures were produced at lower

temperatures. Moreover, the WMA mixture had the highest ITS in a conditioned state (wet). Therefore, the higher tensile strength values of WMA mixtures can be attributed to the tensile modified binder's performance.

CONCLUSIONS

The present study evaluates a WMA mixture by looking at its mechanical strength under monotonic and dynamic loading and resistance to moisture damage. The WMA was prepared with a liquid chemical additive used to foam the asphalt binder. In order to assess experimental WMA performance, Marshall, resilient modulus, rutting and indirect tensile strength tests were carried out, and a comparative analysis between traditional HMA and the WMA was performed. Armed with laboratory results, the following conclusions can be drawn:

Even when additive content is low (HUSIL/AC = 1%), significant changes are generated in the binder's properties: stiffness and PG increase at high service temperatures. Additionally, PG at intermediate service temperatures exhibits improvement when HUSIL is used.

HUSIL significantly reduces mixture temperatures (by 30°C). It is worth noting that additive not only lowers temperatures and improves workability in the compaction process, but it also stiffens the asphalt binder.

Based on results from Marshall, resilient modulus, rutting and ITS tests, it can be said that the WMA mixture (mixed at 120°C) displays greater resilient modulus numbers, as well as strength under monotonic loading, versus the control HMA mixture (T = 150°C) at high service temperatures. Furthermore, WMA mixtures exhibit slight improvements in terms of resistance to moisture damage and rutting (when compared to control HMA).

REFERENCES

- Ameri, M., Hesami, S. & Goli, H. (2013). Laboratory evaluation of warm mix asphalt mixtures containing electric arc furnace (EAF) steel slag. *Construction Materials and Pavement Design, (49)*, 611-617. [falta ciudad y editorial]
- Behl, A., Kumar, G., Sharma, G., & Jain, P. K. (2013). Evaluation of field performance of warm-mix asphalt pavements in India. *Procedia - Social and Behavioral Sciences*, (104), 158-167.
- Behnia, B. et al. (2011). Effects of recycled asphalt pavement amounts on low-temperature cracking

performance of asphalt mixtures using acoustic emissions. *Transportation Research Record*, (2208), 64-71.

- Biro, S., Gandhi, T. & Amirkhanian, S. (2009). Midrange temperature rheological properties of warm asphalt binders. *Journal of Materials in Civil Engineering*, 21(7), 316-323.
- Blankendaal, T., Schuur, P. & Voordijk, H. (2014). Reducing the environmental impact of concrete and asphalt: a scenario approach. *Journal of Cleaner Production, (66), 27-36.*
- Bonaquist, R. (2011). *Mix design practices for warm mix asphalt*. National Cooperative Highway Research Program NCHRP. Washington DC: TRB.
- Capitão, S., Picado-Santos, L. & Martinho, F. (2012). Pavement engineering materials: review on the use of warm-mix asphalt. *Construction and Building Materials*, (36), 1016-1024. [falta ciudad]
- Doyle, J. & Howard, I. (2013). Rutting and moisture damage resistance of high reclaimed asphalt pavement warm mixed asphalt: loaded wheel tracking vs. conventional methods. *Road Materials and Pavement Design, 14*(S2), 148-172.
- Estakhri, C. K., Cao, R., Álvarez, A. & Button, J. (2009). Production, placement and performance evaluation of warm mix asphalt in Texas. *GeoHunan International Conference 2009,* 1-8. Washington, DC: ASCE.
- Goh, S. W., Hasan, M. R. & You, Z. (2013). Performances evaluation of Cecabase® RT in warm mix asphalt technology. *Procedia - Social and Behavioral Sciences, (96), 2782-2790.*
- Hajj, E. Y., Souliman, M. I. & Cortez, E. M. (2014). Influence of warm mix additive on mechanistic, economical, and environmental attributes of a polymer-modified asphalt mixture. *Advances in Civil Engineering*, *3*(1), 88-106.]
- Hassan, M. (2010). Evaluation of the environmental and economic impacts of warm-mix asphalt using lifecycle assessment. *International Journal of Construction Education and Research,* 6(3), 238-250.
- Hill, B., Behnia, B., Buttlar, W. & Reis, H. (2013). Evaluation of warm mix asphalt mixtures containing reclaimed asphalt pavement through mechanical

performance tests and an acoustic emission approach. *Journal of Materials in Civil Engineering,* 25(12), 1887-1897.

- Hossain, Z. & Zaman, M. (2013). Behavior of selected warm mix asphalt additive modified binders and prediction of dynamic modulus of the mixes. *Journal of Testing and Evaluation, 41*(1), 1-12.
- Howard, I., Doyle, J., & Cox, B. (2013). Merits of reclaimed asphalt pavement-dominated warm mixed flexible pavement base layers. *Road Materials and Pavement Design, 14*(S2), 106-128. [falta ciudad]
- Howard, I. et al. (2014). Emergency paving using hotmixed asphalt incorporating warm mix technology. *International Journal of Pavement Engineering*, *15*(3), 202-214.
- INVIAS, I. N. (2013). Especificaciones generales de construcción de carreteras. Bogotá D.C.: INVIAS.
- Kim, Y., Zhang, J. & Ban, H. (2012). Moisture damage characterization of warm-mix asphalt mixtures based on laboratory-field evaluation. *Construction and Building Materials*, (31), 204-211.
- Kristjansdottir, O., Muench, S., Michael, L. & Burke, G. (2007). Assessing potential for warm-mix asphalt technology adoption. *Transportation Research Record*, (2040), 91-99.
- McDaniel, R., Shah, A., Huber, G. & Gallivan, V. (2007). Investigation of properties of plant-produced RAP mixtures. *Transportation Research Record*, (1998), 103-111.
- Mogawer, W., Austerman, A. & Bahia, H. (2011). Evaluating the effect of warm-mix asphalt technologies on moisture characteristics of asphalt binders and mixtures. *Transportation Research Record*, (2209), 52-60.
- Mogawer, W., Austerman, A. Mohammad, L. & Kutay, M. (2013). Evaluation of high RAP-WMA asphalt rubber mixtures. *Road Material and Pavement Design*, 14(S2), 129-147.
- Mokhtari, A. & Nejad, F. M. (2013). Comparative study on performance of wax-modified and typical SMA mixtures. *Journal of Materials in Civil Engineering*, 25(3), 419-427.
- Morea, F., Marcozzi, R. & Castaño, G. (2012). Rheological properties of asphalt binders with chemical

tensoactive additives used in warm mix asphalts (WMAs). *Construction and Building Materials, (29),* 135-141.

- Nejad, F., Azarhoosh, A., Hamedi, G. & Roshani, H. (2014). Rutting performance prediction of warm mix asphalt containing reclaimed asphalt pavements. *Road Materials and Pavement Design*, *15*(1), 207-219.
- Prowell, B., Frank, B., Osborne, L., Kriech, T. & West, R. (2014). *Effects of WMA on plant energy and emissions and worker exposures to respirable fumes*. National Cooperative Highway Research Program NCHRP. Washington, DC: TRB.
- Robjent, L. & Dosh, W. (2009). Warm-mix asphalt for rural county roads. *Cold Regions Engineering 2009*, 438-454. Washington, DC: ASCE.
- Romier, A., Audeon, M., David, J. & Martineau, Y. (2006). Low-energy asphalt with performance of hot-mix asphalt. *Transportation Research Record*, (1962), 101-112.
- Rondón, H., & Reyes, F. (2015). *Pavimentos Materiales, Construcción y Diseño*. Bogotá: ECOE Ediciones.
- Rossi, D., Filippi, S., Merusi, F., Giuliani, F., & Polacco, G. (2013). Internal structure of bitumen/polymer/ wax ternary mixtures for warm mix asphalts. *Journal of Applied Polymer Science, (129)*, 341-354.
- Rubio, M. C., Martínez, G., Baena, L. & Moreno, F. (2012). Warm mix asphalt: an overview. *Journal of Cleaner Production*, (24), 76-84.
- Sterling, V. (2012). Special mixture design considerations and methods for warm mix asphalt: a supplement to NCHRP Report 673: a manual for design of hot mix asphalt with commentary. National Cooperative Highway Research Program - NCHRP. Washington, DC: TRB.
- Tan, Y., Guo, M., Xu, H. & Zhang, R. (2012). Comparative study on laboratory performance of hot- and warm-mix asphalt mixtures. *Journal of Testing and Evaluation*, 40(5), 1-9.
- Tao, M. & Mallick, R. (2009a). Effects of warm-mix asphalt additives on workability and mechanical properties of reclaimed asphalt pavement material. *Transportation Research Record*, (2126), 151-160.
- Tao, Z., Huang, W., Du, Q. & Yan, J. (2009). Warm mix asphalt technology applied at low air temperature

in China. *Road Materials and Pavement Design,* 10(S1), 337-347.

- Topal, A., Sengoz, B., Kok, B., Yilmaz, M., Dokandari, P. A., Oner, J. et al. (2014). Evaluation of mixture characteristics of warm mix asphalt involving natural and synthetic zeolite additives. *Construction* and Building Materials, (57), 38-44.
- United Nations Economic Commissions for Europe -UNECE. (2013). *Globally Harmonized System of Classification and Labelling of Chemicals – GHS* (Fifth ed.). Europe: ONU.
- Vasconcelos, K., Bhasin, A. & Little, D. (2010). Influence of reduced production temperatures on the adhesive properties of aggregates and laboratory performance of fine aggregate-asphalt mixtures. *Road Materials and Pavement Design*, *11*(1), 47-64.
- Vidal, R., Moliner, E., Martínez, G. & Rubio, M. (2013). Life cycle assessment of hot mix asphalt and zeolite-based warm mix asphalt with reclaimed asphalt pavement. *Resources, Conservation and Recycling,* (74), 101-114.
- Wang, C., Hao, P., Ruan, F., Zhang, X. & Adhikari, S. (2013). Determination of the production temperature of warm mix asphalt by workability test. *Construction and Building Materials*, (48), 1165-1170.

- Wasiuddin, N., Selvamohan, S., Zaman, M. & Guegan, M. (2007). Comparative laboratory study of Sasobit and Aspha-Min additives in warm-mix asphalt. *Transportation Research Record*, (1998), 82-88.
- West, R., Rodezno, C., Julian, G. & Prowell, D. (2014). *Engineering properties and field performance of warm mix asphalt technologies*. National Cooperative Highway Research Program - NCHRP. Washington, DC: TRB.
- Wu, C. & Zeng, M. (2012). Effects of additives for warm mix asphalt on performance grades of asphalt binders. *Journal of Testing and Evaluation*, (40), 265-272.
- You, Z., & Goh, S. (2008). Laboratory evaluation of warm mix asphalt: a preliminary study. *International Journal Pavement Reserarch and Technology*, 1(1), 34-40.
- Yu, X., Leng, Z. & Wei, T. (2014). Investigation of the rheological modification mechanism of warm-mix additives on crumb-rubber-modified asphalt. *Journal of Materials in Civil Engineering*, 26(2), 312-319.
- Zhao, W., Xiao, F., Amirkhanian, S. N., & Putman, B. J. (2012). Characterization of rutting performance of warm additive modified asphalt mixtures. *Construction and Building Materials*, (31), 265-272.